

# **Representation of visual information for rapid motor responses**

Rajendran Pottayil and Marjan Persuh

Department of Social Sciences, Human Services and Criminal Justice, Borough of Manhattan Community College, City University of New York



#### Introduction

Conscious visual perception has limited capacity. Our visual working memory capacity as well as our ability to track objects is limited to only a few individual items at a time (1, 2).

We hypothesized that capacity limitations originate at the encoding stage and are a general property of the visual system. We tested our prediction using response priming (3), which differs substantially from both working memory and object tracking paradigms.

# Experiment 1 (n = 20)

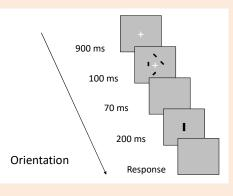
Participants responded to targets of different orientations, while we varied the number of objects presented simultaneously with the prime.

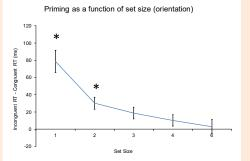
### Method

Participants made speeded responses to targets at the center of the display. Prior to target presentation, a prime was presented at one of the eight positions around the imaginary circle. We varied the number of items on the screen by presenting a single prime with distractors. Primes and targets were rotated 0° or 90°. Distractors were rotated 45° or 135°.

### Results

ANOVA revealed a main effect of congruency (p < .001) and set size (p < .001) as well as significant interaction between congruency and set size (p < .001). Priming effects were the strongest for a single prime, presented in isolation. As the number of distractors increased, priming effects become progressively weaker and with the set size of six, were eliminated.





# Experiment 2 (n = 19)

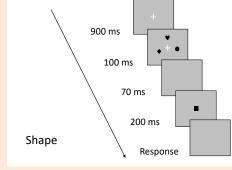
In this experiment we used different shapes for primes (circle and square) and distractors (heart and diamond).

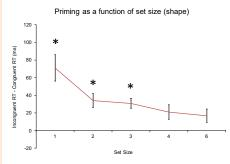
### Results

ANOVA revealed significant main effects of congruency and set size (ps < .001) as well as significant congruency x set size interaction (p = .04). Priming was significant for set sizes 1-3 and decreased with increasing set size.

### Experiment 3 (n = 9)

Here, we used different colors for primes (green and yellow) and distractors (red and blue).





### **Results**

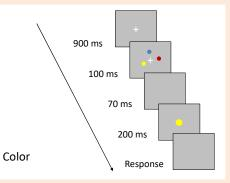
ANOVA revealed a main effect of congruency (p = .002) and congruency x set size interaction (p = .028). Mixed ANOVA revealed significant congruency x set size x feature interaction (p < .001).

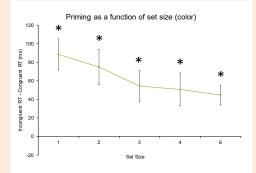
### Conclusions

(1) The results of Experiment 1 show that orientation priming exhibits capacity limitation.

(2) Results of Experiment 2 replicate Experiment 1 with shape as prime stimulus, demonstrating that capacity limitation is a general property of response priming.

(3) Results of Experiment 3 suggests that color is better represented than orientation and shape.





Our results demonstrate that visual information representation is limited in capacity even for response priming, suggesting a general limitation for all visual pathways. Furthermore, capacity limitations are feature specific, and color, in particular, shows higher representational capacity than other features.

#### References

 Luck, S.J. & Vogel, E.K. (1997). The capacity of visual working memory for features and conjunctions. Nature 390, 279-281.
Pylyshyn, Z. W & Storm, R. W. (1988). Tracking multiple independent targets: evidence for a parallel tracking mechanism. Spat. Vis., 3:179–197.

3. Neumann, O., & Klotz, W. (1994). Motor responses to nonreportable, masked stimuli: Where is the limit of direct parameter specification? In C. Umilta & M. Moscovitch (Eds.), Attention and performance XV (pp. 123-150). Cambridge, MA: MIT Press.

Contact: prajendran1@gmail.com