

Special tyfit collections



eyewear shouldn't be"one size fits all."

redefiningfit



Global Fit

Adjustable, fashionable styles for individuals with a narrow or lower nose bridge and flatter facial structure



Petite Fit

Popular styles customers love, designed for petite faces with narrower PDs



Style 'n Fit

Perfectly proportioned, contemporary styles for women whose facial features require a slightly larger frame



XLFIT

Style and durability in perfect fit, for men whose facial features require a larger frame



Pediatric Fit

Unsurpassed durability, a comfortable fit and adorable style for little ones newborn to 3 years old

No Two Faces Are Ever Alike

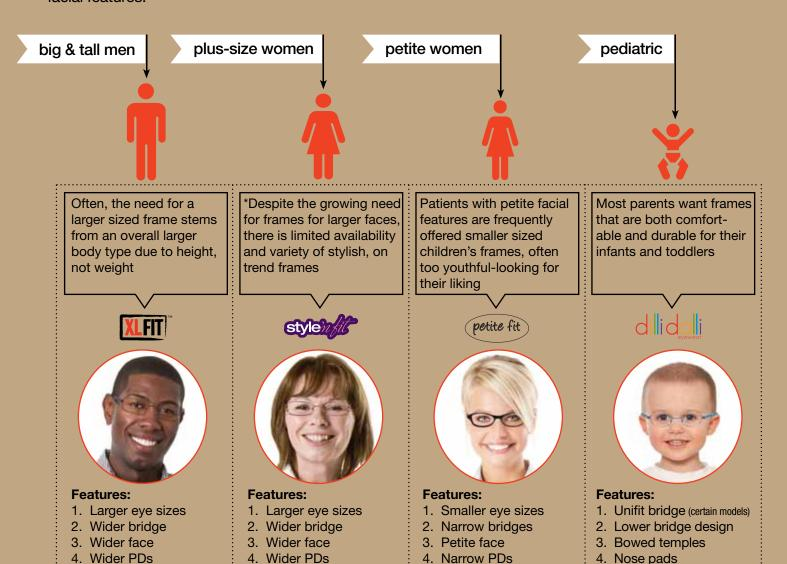


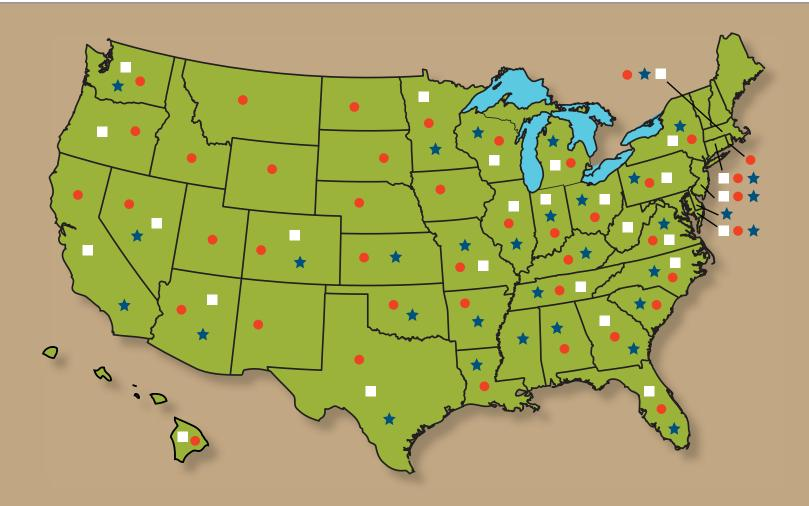
of the U.S. population wears glasses.

Americans spend more than \$15 billion each year on eyewear.

(with anti-corrosive inserts)

When it comes to apparel, there's petite, plus size, slim, big and tall... a fit for every body type. Shouldn't eyewear be available in a fit for every face? Research shows that a significantly high population would benefit from specially fitting eyewear – whether larger, smaller, or adjustable – to better fit their particular facial features.





Defining America: The most culturally diverse country in the world

- When it comes to style, many Hispanic adults aim to stand out and be original.
- ★ African-Americans are consumer trendsetters. Compared to Hispanic and Asian-American markets, which are concentrated in a handful of states, the African-American market is more widespread and makes it an attractive customer segment.
- The Asian-American consumer market is diverse in national ancestries, languages, and cultures, creating rewarding niche markets for business.

- Hispanic/Latino
- ★ African-American
- Asian-American

States with populations over 100,000 for each ethnicity represented



redefining your brand

When it comes to creating an attractive frame board, BrandSpace[™] is our proven methodology that helps you choose the right mix of brands and styles for *your* customers.

The Specialty Fit Brand Space helps you show your hard-to-fit customers, whether they are men, women, or little ones, that you have today's hottest styles, specifically designed to properly fit their particular facial features. Your ClearVision Sales Consultant will help you select a collection of Specialty Fit frames for each of these customers. The brands they want, sized just for them.

It's a fitting solution that will have them seeing better and coming back for more.

\$30	\$45	\$60	\$75	\$90
	BCBGN	MAXAZRIA		
Marc Ecko (Cut & Sew			
	BCBGMAXAZRIA			
	Ellen Tracy			
Jessica N	lcClintock			
Clear	Vision			
	Ellen Tracy			
Je	ssica McClintock			
ClearVision				
		Со	le Haan	
Marc Ecko C	ut & Sew			
l:	zod Eyes			
ClearVision				
Dilli Dalli	•			
	Jessica M Clear Clear Marc Ecko C	BCBGMAXAZRIA Ellen Tracy Jessica McClintock ClearVision Ellen Tracy Jessica McClintock ClearVision In the second of the s	BCBGMAXAZRIA Ellen Tracy Jessica McClintock ClearVision Ellen Tracy Jessica McClintock ClearVision Co Marc Ecko Cut & Sew Izod Eyes ClearVision	BCBGMAXAZRIA Ellen Tracy Jessica McClintock ClearVision Ellen Tracy ClearVision ClearVision Cole Haan Marc Ecko Cut & Sew Izod Eyes ClearVision



globalfit

Adjustable Fit Eyewear Designed for Today's World.

Designed to appeal to a variety of ethnicities, the Global Fit collection offers an adjustable fit for those with a narrow or lower nose bridge and flatter facial structure. This highly-adjustable, fashion-forward collection is the answer for hard-to-fit patients who desire today's styles, in a "customized" fit for their features.

Many of today's fashionable designs are constructed of acetate materials, most of which cannot be adjusted to fit every face. Each Global Fit frame provides nose pads with adjustable arms, helping to keep the eyewear from slipping while retaining the correct alignment. A flatter base curve and longer, bowed temples provide a more comfortable, secure fit that won't slip, keeping frames in optimum alignment.






9

BCBGMAXAZRIA

Marc Ecko Cut & Sew

Each Global Fit frame features:

- · Gooseneck nose pad arms that adjust two ways
- · Bowed temples and flatter face form for a comfortable, secure fit
- · 5° pantoscopic angle to provide maximum comfort for the patient who requires less frame tilt
- · Nose pads for less slipping
- · A beautiful color palette in flattering shades for every complexion
- · Modern, angular eye shapes
- Minimalist to bold, decorative accents to meet different style preferences





The variety of ethnicities in the U.S. has created a unique culture that is unlike anywhere in the world

Frame Shown: BCBGMAXAZRIA Charlene



While every Global Fit frame was designed for anyone with a narrow or lower nose bridge and flatter facial structure, *each frame* was designed with specific consumer desires in mind. This is reflected through colors, patterns, and embellishments. We have indicated the ideal target consumer, based on ethnicity, for each.

BCBGMAXAZRIA adele





designed	with asian-a	merican cor	ısumers in	mind

eye	а	b	ed	dbl	temples
52	52.0	29.0	53.6	3 17	140mm
54	54 (30.1	55.6	17	1/5mm

features

acetate spring hinges 4 base face form bowed temples gooseneck pad arms

BCBGMAXAZRIA ayana





designed with african-american consumers in mind

eye	а	b	ed	dbl	temples
52	52.0	25.1	53.0	17	130mm
54	54.0	26.0	55.1	17	135mm

features

metal alloy | stainless steel combination temples | spring hinges 4 base face form | bowed temples gooseneck pad arms European safety rim lock screws

BCBGMAXAZRIA catarina





designed with asian-american consumers in mind

eye	а	b	ed	dbl	temples	
51	51.0	26.3	52.7	16	140mm	
53	53.0	27.3	54.8	16	145mm	

features

acetate spring hinges 4 base face form bowed temples gooseneck pad arms

BCBGMAXAZRIA charlene







designed with african-american consumers in mind

eye	а	b	ea	abı	temples
52	52.0	38.0	53.8	16	140mm
54	54.0	39.1	54.8	16	145mm

features

acetate spring hinges 4.5 base face form bowed temples gooseneck pad arms

BCBGMAXAZRIA colette



berry	ink

designed with asian-american consumers in mind

eye	а	b	ed	dbl	temples
51	51.0	28.0	53.2	2 16	135mm
53	53.0	30.0	55.1	16	140mm

features

acetate spring hinges 4 base face form bowed temples gooseneck pad arms

				/ A 7 D		a wi a time
В	CВ	GIV	IAZ	AZK	IA	cristina



2 2/2
wine

designed with hispanic/latina consumers in mind

eye	а	b	ed d	lbl	temples
50	50.0	30.0	52.0 1	8	130mm
52	52.0	31.2	54.3 1	8	135mm

features

metal alloy | metal alloy combination temples | spring hinges | genuine crystal stone trim 4 base face form bowed temples | gooseneck pad arms European safety rim lock screws

BCBGMAXAZRIA



BCBGMAXAZRIA Iillian





desianed	with	asian-	-american	consumers	ın	mini
accignoa	*****	aoiaii	annonioan	oonounioro		

eye	а	b	ed	dbl	temples
51	51.0	28.6	51.0	16	135mm
52	52 O 1	20 G	52 O	16	1/0mm

features

bronze | acetate temples spring hinges | 4 base face form bowed temples gooseneck pad arms European safety rim lock screws

BCBGMAXAZRIA rhiannon





designed with african-american consumers in mind

cyc	a D	eu ubi	temples
51	51.0 33.7	55.1 15	135mm
53	53.0 35.0	57.3 15	140mm

features

acetate spring hinges 4 base face form bowed temples gooseneck pad arms

BCBGMAXAZRIA rosalia





designed with hispanic/latina consumers in mind

eye	a b	ed	dbl	temples
51	51.0 31	1.0 52.8	3 18	135mm
53	53.0 32	2.2 54.9	18	140mm

features

acetate | spring hinges genuine crystal stone trim 4 base face form bowed temples gooseneck pad arms

BCBGMAXAZRIA sybil





brown horn laminate plum horn laminate

designed with asian-american consumers in mind

eye	a b	ed	dbl	temples
52	52.0 26	.5 53.7	16	135mm
54	54.0 27	.5 55.7	16	140mm

features

acetate spring hinges 4 base face form bowed temples gooseneck pad arms

BCBGMAXAZRIA tori





designed with asian-american consumers in mind

eye	а	b	ed	dbl	temples
52	52.0	32.2	55.7	16	130mm
54	54.0	33.4	57.9	16	135mm

features

acetate spring hinges 4 base face form bowed temples gooseneck pad arms

Marc Ecko entrepreneur



black crystal	navy tortoise fade

designed with all global fit consumers in mind

eye	а	b	ed	dbl	temples
51	51.0	35.8	54.8	18	140mm
53	53.0	37.2	56.2	18	145mm

features

acetate | metal alloy temples spring hinges 4 base face form gooseneck pad arms 135mm also available





Marc Ecko Cut & Sew stud





designed with african-american, hispanic/latino consumers in mind

eye	а	b	ed	dbl	temples
55	55.0	32.0	59.2	20	150mm
57	57.0	33.2	61.2	20	155mm

features

metal alloy | acetate temples spring hinges 4 base face form gooseneck pad arms 145mm also available

Marc Ecko Cut & Sew voyeur





designed with african-american, hispanic/latino consumers in mind

eye	a b	ed dbl	temples
54	54.0 27.5	56.4 15	150mm
56	56.0 28.5	58.6 15	155mm

features

acetate spring hinges 4 base face form gooseneck pad arms 145mm also available





petitefit

Smaller frames deliver big returns.

The thing about eyewear: if it's too big, you can't have it altered.

So we've perfected our Petite Fit collection of fresh, fashion forward designs so your petite-featured customers will always look and feel their best in their eyewear. It's not a collection of "sized-down" or "extra small" versions of our popular styles; Petite Fit eyewear and suns are designed based on the overall proportion of a woman's face.

From ultra glam, soft and sophisticated, to classic, wearable style, Petite Fit eyewear offers a fashionable frame that fits just right. No alterations required.





BCBGMAXAZRIA

Ellen Tracy

Jessica McClintock

ClearVision

Each Petite Fit frame features:

- Narrower bridges and smaller eye sizes to match petite faces and narrower PDs
- · Multiple temple lengths for a precise, comfortable fit
- · Durable spring hinges in smaller sizes





Petite:

An all-over proportioning of the body from head-to-toe

BCBGMAXAZRIA hadley





eye	а	b	ed	dbi	temples	
47	47.0 2	27.7	48.6	16	125mm	
49	49.0 2	28.8	50.7	16	130mm	

features

acetate spring hinges genuine crystal stone trim

BCBGMAXAZRIA kennedy





eye	а	b	ed	dbl	temples
48	48.0	26.0	48.6	17	125mm
50	50.0	27.1	50.1	17	130mm

features

metal alloy genuine crystal stone trim European safety rim lock screws

BCBGMAXAZRIA trista





black/blue brown/coral

b ed dbl temples eye 49.0 25.5 49 51.0 16 130mm 51 51.0 26.5 53.0 16 135mm

features

metal alloy stainless steel temples spring hinges European safety rim lock screws

BCBGMAXAZRIA merry





eggplant/violet



eye	а	b	ea	abi	temples	
53	53.0	34.3	54.4	16	130mm	

features

acetate CR39 UV 400 lenses

BCBGMAXAZRIA posh







ed dbl temples 54.2 35.9 55.0 16 130mm

dbl temples

55.2 14 130mm

features

acetate

eye

53

CR39 UV 400 lenses

53.0 38.5

BCBGMAXAZRIA tickled







acetate genuine crystal stone trim CR39 UV 400 gradient lenses *new color available february

features

BCBGMAXAZRIA ELLENTRACY

Ellen Tracy bantry



available in may




eye a b ed dbl temples 48 48.0 28.0 49.4 17 125mm 50 50.0 29.1 51.7 17 135mm

features

metal alloy spring hinges safety rim lock screws 135mm also available

Ellen Tracy florence





eye	a b	ed	dbi	temples
47	47.0 29.	3 51.4	17	125mm
49	49.0 30.	5 52.8	17	130mm

features

metal alloy stainless steel temples spring hinges 135mm also available

Ellen Tracy galle





wine laminate

eggplant



 eye
 a
 b
 ed
 dbl
 temples


 48
 48.0
 27.9
 50.0
 15
 130mm

features

acetate spring hinges note: this model has "on size" patterns

Ellen Tracy levana





eye	а	b	ed	dbl	temples
48	47.8	3 25.1	49.6	3 17	125mm

features

metal alloy acetate temples spring hinges safety rim lock screws note: this model has "on size" patterns

Ellen Tracy phoebe






eye	а	b	ed	dbl	temples
47	47.0	26.8	48.5	17	125mm
49	49 C	28.0	50.5	17	130mm

features

metal alloy acetate temples spring hinges safety rim lock screws 135mm also available

Ellen Tracy salzburg





eye	a b	ed	dbl	temples	
48	48.0 29	.8 51.3	15	125mm	
50	50.0 31	.0 53.5	15	130mm	

features

acetate spring hinges 135mm also available



Ellen Tracy antigua



available february





black eggplant laminate brown olive laminate

eye	а	b	ed	dbl	temples
53	53.0	34.0	55.1	16	125mm

features

acetate

CR39 UV 400 lenses

Ellen Tracy mojave







 eye
 a
 b
 ed
 dbl
 temples

 54
 54.0
 34.0
 54.6
 17
 125mm

features

acetate CR39 UV 400 lenses

Jessica McClintock 012





pink

lilac

brown marble



 eye
 a
 b
 ed
 dbl
 temples

 48
 48.0
 27.8
 49.0
 16
 125mm

 50
 50.2
 29.0
 51.2
 16
 130mm

features

metal alloy spring hinges 135mm also available

Jessica McClintock 031





available in march



eye	а	b	ed	dbl	temples
48	48.0	30.6	51.0	17	125mm
50	50.0	31.9	53.2	17	130mm

features

metal alloy metal alloy combination temples spring hinges

Jessica McClintock 178





eye	а	b	ed	dbl	temples
47	47.0	26.8	48.0	16	125mm
49	49.0	27.9	50.1	16	130mm

features

metal alloy spring hinges 135mm also available

Jessica McClintock 550





*red marble



 eye
 a
 b
 ed
 dbl
 temples

 54
 54.0
 42.6
 58.6
 17
 125mm

features

acetate CR39 UV 400 lenses *new color available february

ELLEN TRACY





Jessica McClintock 561



available february



 eye
 a
 b
 ed
 dbl
 temples

 54
 54.0
 36.1
 57.2
 15
 125mm

features

acetate CR39 UV 400 lenses

ClearVision Collection petite 27





eye	а	b	ed	dbl	temples
48	48.0	27.7	49.6	14	125mm
50	50.0	28.9	51.6	14	130mm

features

injected cellulose propionate metal alloy combination temples spring hinges

ClearVision Collection petite 28





eye	а	b	ed	dbl	temples
48	48.0	31.1	49.9	16	125mm
50	50.0	32.4	51.4	16	130mm

features

metal alloy spring hinges

ClearVision Collection petite 29





eye	а	b	ed	dbl	temples
47	47.0	30.0	48.8	3 17	125mm
49	49.0	31.3	50.9	17	130mm

features

metal alloy metal alloy combination temples spring hinges genuine crystal stone trim



style'nfit

Eyewear that fits your style.

Who says you have to sacrifice style for a great fit?

The Style'n Fit collection of eyewear and suns is perfectly proportioned by design to provide a beautiful, comfortable fit. For women whose facial features require a slightly larger frame, Style'n Fit delivers popular brand names and contemporary, on trend looks of today.

With so many fashionable selections, from modernized retro to elegant, romantic designs, your customers won't know what to try on first! Head turning, confident looks that fit great — and help your customers see better too! What's better than that?





Ellen Tracy

Jessica McClintock

ClearVision

Each Style'n Fit frame features:

- Wider bridges and larger eye sizes to match wider faces and wider PDs
- · Extended end pieces for greater comfort
- · Extended temple lengths





For women, plus-size is the fastest growing fashion category; however, there is major, unmet consumer demand for both fashionable clothing and eyewear.

Frame Shown: Jessica McClintock 015



Ellen Tracy cusco







 eye
 a
 b
 ed
 dbl
 temples

 55
 55.0
 29.8
 57.2
 17
 130mm

 57
 57.0
 30.9
 59.1
 17
 135mm

features

metal alloy spring hinges safety rim lock screws

Ellen Tracy delhi





plum

sand

salmon





eye	а	b	ed c	ldb	temples
54	54.0	33.0	56.0 1	17	135mm
56	56.0	34.2	58.1 1	17	140mm

features

metal alloy spring hinges safety rim lock screws

Ellen Tracy suri







 eye
 a
 b
 ed
 dbl
 temples


 57
 57.0
 30.3
 58.8
 17
 140mm

features

metal alloy spring hinges safety rim lock screws note: this model has "on size" patterns

Jessica McClintock 015







eye	а	b	ed	dbl	temples
57	57.0	32.8	58.9	16	140mm
59	59.0	34.0	61.0	17	145mm

features

metal alloy spring hinges

Jessica McClintock 185





tan gold




eye a b ed dbl temples 58 58.0 36.3 59.8 18 145mm

features

metal alloy spring hinges genuine mother of pearl note: this model has "on size" patterns

Jessica McClintock 187







 eye
 a
 b
 ed
 dbl
 temples

 59
 59.0
 35.0
 61.0
 17
 145mm

features

metal alloy spring hinges note: this model has "on size" patterns

ELLEN TRACY





ClearVision Collection abigail





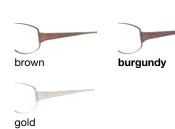
eye	а	b	ed	dbl	temples
56	56.0	33.3	57.7	17	135mm
58	58.0	34.4	59.4	17	140mm

features

metal alloy acetate temples spring hinges

ClearVision Collection megan





eye	а	b	ed	dbl	temples
57	57.0	34.6	57.2	17	140mm
59	59.0	35.8	61.0	17	145mm

features

metal alloy spring hinges

ClearVision Collection sofia





eye	а	b	ed db	l temples
56	56.0	35.0	56.8 18	3 135mm
58	58.0	36.2	58.8 18	3 140mm

features

metal alloy metal alloy combination temples spring hinges genuine crystal stone trim

redefiningfit

XLFIT

Everyone deserves great style.

Face it. No matter what their body type, some men have larger heads or wider faces that make regular sized eyewear simply uncomfortable. And for most men, comfort and fit rank high when it comes to choosing eyewear.

With our XLFIT collection, they can get a comfortable fit and look good, too.

XLFIT was designed for men who want a perfect fit without compromising style. Spanning four of our most popular brands, the XLFIT collection features a range of classic to modern designs to fit any style, from the casual professional to the rugged urbanite.





Cole Haan

Marc Ecko Cut & Sew

IZOD

ClearVision

Each XLFIT frame features:

- · Wider and longer temples proportionate to larger eye sizes
- Wider bridges and larger eye sizes to match wider faces and wider PDs
- · Extra strength spring hinges for added durability
- · Extended end pieces for greater comfort





Big & tall men may be the largest underserved apparel market in the U.S.

Frame Shown: Izod 398



Cole Haan 222






eye	а	b	ed	dbl	temples	
50	50.0	325	62.0	10	1/5mm	

features

metal alloy acetate temples spring hinges European safety rim lock screws

Marc Ecko Cut & Sew futurist






eye	а	D	ea	abi	temples	
57	57.0	33.1	60.5	5 19	150mm	

features

metal alloy spring hinges 135mm also available

Marc Ecko Cut & Sew peeping tom





eye a b ed dbl temples 57 57.0 29.1 59.5 17 150mm

features

metal alloy acetate temples spring hinges 135mm also available

Marc Ecko Cut & Sew showdown






eye	а	b	ed	dbl	temples	
59	59.0	33.8	62.0	19	150mm	

features

stainless steel acetate temples spring hinges 135mm also available

Marc Ecko Cut & Sew underdog





 eye
 a
 b
 ed
 dbl
 temples

 60
 60.0
 37.0
 64.0
 18
 145mm

features

metal alloy stainless steel temples polycarbonate UV 400 lenses *gradient lenses

IZOD 398





eye	a b	ed	dbl	temples
56	56.0 33	3.7 59.0	19	140mm
58	58.0 35	5.0 61.1	19	145mm

features

metal alloy acetate temples spring hinges















eye	а	b	ed	dbl	temples
56	56.0	31.2	58.1	19	140mm
58	58.0	32.3	60.1	19	145mm

features

100% titanium spring hinges safety rim lock screws 150mm also available

IZOD 750





eye a b ed dbl temples

62 62.0 38.5 66.8 17 145mm

features

acetate spring hinges CR39 UV 400 lenses note: this model has "on size" patterns I *new color available february

ClearVision Collection bruce





eye	а	b	ed	dbl	temples	
58	58.0	39.1	70.0	19	145mm	_
60	60.0	40.4	72.0	19	150mm	


features

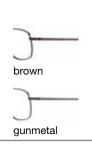
acetate

metal alloy combination temples spring hinges

ClearVision Collection clint







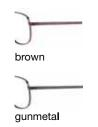
eye	а	b	ed	dbl	temples
58	58.0	45.4	62.9	18	145mm
60	60.0	47.4	64.9	18	150mm

features

metal alloy spring hinges strap bridge

ClearVision Collection nathan







eye	а	b	ed	dbl	temples
60	60.0	48.0	63.0	18	150mm
62	62.0	50.0	66.0	18	155mm

features

metal alloy spring hinges

ClearVision Collection xl 1





eye	a b	ed dbl	temples
59	59.2 31.0	61.5 20	145mm
61	61.3 32.2	63.8 20	150mm

features

metal alloy spring hinges



ClearVision Collection xl 3





eye	а	b	ed	dbl	temples
58	58.0	37.0	61.1	20	145mm
60	60.0	39.0	63.1	20	150mm

features

metal alloy spring hinges

ClearVision Collection xl 5





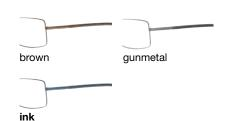
eye	a b	ed dbl	temples
58	58.0 31.	7 60.0 20	145mm
60	60.0 33.	7 62.0 20	150mm

features

metal alloy metal alloy combination temples spring hinges 140mm also available

ClearVision Collection xI 6





eye	а	b	ed	dbl	temples
60	60.0	36.0	62.5	19	145mm
62	62.0	37.2	64.6	19	150mm

features

metal alloy metal alloy combination temples spring hinges 140mm also available

ClearVision Collection xl 7





eye	а	b	ed	dbl	temples
58	58.0	35.0	60.8	20	145mm
60	60.0	36.2	62.9	20	150mm

features

metal alloy integrated spring hinges

ClearVision Collection xl 8





eye	а	b	ed d	bl	temples
58	58.0	34.8	60.6 1	9	145mm
60	60.0	36.0	62.7 1	9	150mm

features

metal alloy combination temples spring hinges

ClearVision Collection xl 9





eye	а	b	ed	dbl	temples
58	58.0	36.5	61.0	18	140mm
60	60.0	37.8	63.0	18	145mm


features

acetate spring hinges 150mm also available



ClearVision Collection xI 10





eye	а	b	ed	dbl	temples
58	58.0	40.8	61.2	20	145mm
60	60.0	42.2	63.3	20	150mm
features					

metal alloy spring hinges 155mm also available



pediatricfit

Innovative by design. Crafted with love.

Driven by the needs of our littlest customers, their parents, and eye care professionals, the Dilli Dalli eyewear collection represents ClearVision's dedication to the pediatric eyewear market.

We're aware of the challenges faced by parents who must purchase new glasses for their infant or toddler as often as every 6 months. So we wanted to help make it a positive experience. Our team of product developers pooled its years of experience and knowledge in pediatric eyewear design to create a dependable, affordable collection that parents can feel good about, and Dilli Dalli is our gift. This commitment is what sets Dilli Dalli eyewear apart from other collections.

Months of extensive research showed us what parents really want when it comes to their child's eyewear: a durable frame that's comfortable for their little ones. Therefore, we put particular emphasis on fit when developing each Dilli Dalli model. Our designs address proper, precise fit in terms of the nose pads, end pieces, bridge, temple curve and temple lengths.



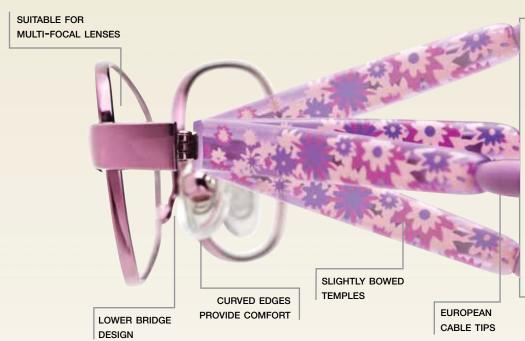


Dilli Dalli

Each Dilli Dalli frame features:

- Bridge and nose pads placed lower so eyes are better centered
- European-made nose pads contain anti-corrosive inserts
- Nose pads constructed of medical-grade, hypoallergenic PVC material
- Slightly bowed temples to fit the natural curve of smaller heads
- European adjustable cable tips standard for each model

- · Skull temples available in multiple sizes
- · European safety rim-lock screws for added security
- · Acetate model (Half Pint) designed for pre-walkers
- · Silicone unifit bridge on Munchkin (metal) provides a comfortable fit
- · Constructed with FDA-approved materials
- · Meets CPSIA standards for lead and phthalates



Featuring:



IntelliFlex™
multidirectional
spring hinges flex
both vertically and
horizontally, providing
unique flexibility and
greater durability to
Dilli Dalli frames



Parents say: durability and style are most important factors when it comes to their kids' eyewear



Dilli Dalli buttercup



violet

eye	а	b	ed	dbl	temples
40	40.0	25.0	40.5	16	115cc
42	42.0	26.1	42.5	16	120cc
*44	44.0	27.3	44.5	16	125mm

features

metal alloy

acetate temples | European cable tips as standard

intelliflex multi-action spring hinges European safety rim lock screws skull temples available:

115mm, 120mm

cable temples available:

110cc, 125cc

*this size has skull temples as standard cable temples available: 125cc

Dilli Dalli half pint

raspberry



eye	а	b	ed	dbl	temples
38	38.0	28.3	38.3	16	110cc
40	40.0	29.8	40.3	16	115cc
42	42.0	31.3	42.3	16	120cc

features

acetate

European cable tips as standard intelliflex multi-action spring hinges skull temples available:

110mm, 115mm, 120mm

Dilli Dalli hot shot



eye	а	b	ed	dbl	temples
40	40.0	24.5	40.6	17	115cc
42	42.0	25.7	42.7	17	120cc
*44	44.0	26.9	44.6	17	125mm

features

metal alloy acetate temples

European cable tips as standard intelliflex multi-action spring hinges European safety rim lock screws skull temples available:

115mm, 120mm cable temples available:

110cc, 125cc

*this size has skull temples as standard cable temples available: 125cc

Dilli Dalli lil bean



eye	a b	ed dbl	temples
35	35.0 24.0	35.3 16	110cc
37	37.0 25.5	37.2 16	115cc
39	39.0 26.9	39.2 16	120cc

features

metal alloy

European cable tips as standard intelliflex multi-action spring hinges European safety rim lock screws skull temples available:

110mm, 115mm, 120mm

Dilli Dalli munchkin



eye	а	b	ed	dbl	temples
36	36.0	26.3	36.4	15	110cc
38	38.0	27.6	38.4	15	115cc
40	40.0	29.1	40.5	15	120cc

features

metal alloy

European cable tips as standard intelliflex multi-action spring hinges European safety rim lock screws silicone unfit bridge skull temples available: 110mm, 115mm, 120mm

Dilli Dalli sprout



eye	a b	ed	dbl	temples
38	38.0 26	.9 38.1	16	115cc
40	40.0 28	.3 40.2	16	120cc
42	42.0 29	.8 42.0	16	125cc

features

metal alloy

European cable tips as standard intelliflex multi-action spring hinges European safety rim lock screws skull temples available:

110mm, 115mm, 120mm



redefiningfit

specialtyfit collections

	Adjustable Fit Eyewear Designed	11 styles	BCBGMAXAZRIA
GLOBALFIT	for Today's World 3 styles	Marc Ecko Cut & Sew	
petite fit Styl		6 styles	BCBGMAXAZRIA
	Stylish eyewear in a smaller fit	8 styles	Ellen Tracy
	Otylish eyewear in a smaller iit	5 styles	Jessica McClintock
		3 styles	ClearVision
sylenfit		3 styles	Ellen Tracy
	Eyewear that fits your style	3 styles	Jessica McClintock
		3 styles	ClearVision
XLFIT		1 style	Cole Haan
	From some alegam see myset at the	4 styles	Marc Ecko Cut & Sew
	Everyone deserves great style	3 styles	IZOD
		11 styles	ClearVision
dilidali	Innovative by design, crafted with love	6 styles	Dilli Dalli

Speak to your ClearVision sales consultant to learn more about the Specialty Fit Collections

Stay Connected with ClearVision Optical

